EQUILIFE —BALEWADI, PUNE—

CREDITS

Architect: A & T Consultants l RCC Consultant: G. A. Bhilare

Legal Consultant: Sudhakar S. Kale | Landscape Designer: Taib Landscape Pvt. Ltd.

Site Address: Equilife, Baner-Balewadi Road, Behind Balewadi Stadium, Mahalunge, Pune- 411045 sales@pristinepune.com | +91 9595 600 200

Corporate Office: 501/502, Fortune House, Prabhat Road, Erandwane, Pune-411 004 www.pristinepune.com | 020 41003100

Disclaimer: The images used in the brochure are for representation purpose only.





A PROJECT BY









MAHA RERA NO. : P52100015466

SIMPLY SUPERFAST

SUPERFAST CONNECTIVITY
SUPERFAST CONSTRUCTION
SUPERFAST CONVENIENCES

PHASE 2





EQUILIFE PHASE 2 SIMPLY SUPERFAST ROUTE TO LIFE

Today, we live in the times of superfast lives. We demand everything, right now! We need the world right at our fingertips. We have time for experiences, but not for waiting for them. We don't want to be stuck. We work in one moment, celebrate in the other; save in one, splurge in the other; relax in one, travel in the other. And we believe your superfast life should start at your home itself!

Presenting Equilife Phase 2 - the perfect match to your lifestyle, with simply superfast connectivity to all the essential destinations. Its elegantly designed 2 BHK homes put you right at the heart of all the action. Here, you experience serene community living, and yet are a quick drive away from work, entertainment and other basic necessities. Come here to live your life in top gear. Come here to live simply superfast!






SIMPLY SUPERFAST ROUTE TO WORK

WITH HINJEWADI IT PARK,
BANER AND AUNDH NEAR YOU,
REACH OFFICE ON TIME EVERYDAY.


SIMPLY SUPERFAST ROUTE TO PLAY

WORK HARD, PLAY HARDER.
WITH BALEWADI STADIUM
IN YOUR NEIGHBORHOOD,
PLAY EVERYTHING
YOU WANT TO.



SIMPLY SUPERFAST ROUTE TO FITNESS

EXPERIENCE TIP-TO-TOE FITNESS AT THE STATE-OF-THE-ART GYM.



SIMPLY SUPERFAST ROUTE TO LEISURE

DIVE INTO A POOL OF JOY WHENEVER YOU FEEL LIKE!





SIMPLY SUPERFAST ROUTE TO ENTERTAINMENT

A PLAY ZONE FOR THE KIDS
BECAUSE THE BEST FUN MOMENTS ARE
ENJOYED INTERRUPTION-FREE.






AMENITIES



- Designer Entrance Gate
- Designer Landscaping
- Swimming Pool
- Club House
- Gymnasium

- Yoga Space
- Party Lawn
- Children's Play Area
- Jogging Track
- Senior Citizens' Arena
- State-of-the-art Security
- Rainwater Harvesting
- Solar Water Heater
- Organic Waste Convertor



SPECIFICATIONS

Living & Dining Room

Vitrified Tile Flooring
Eco-Friendly Blocks for Wall
Laminated Door Shutter
Video Door-Phone with Intercom
Powder-coated Sliding Window

Master Bedroom

AC, Television and Telephone Point Provision Vitrified Tile Flooring Powder-coated Sliding Window

Master Bathroom

Branded Sanitary Fittings Solar Water Connection Geyser and Exhaust Fan Provision

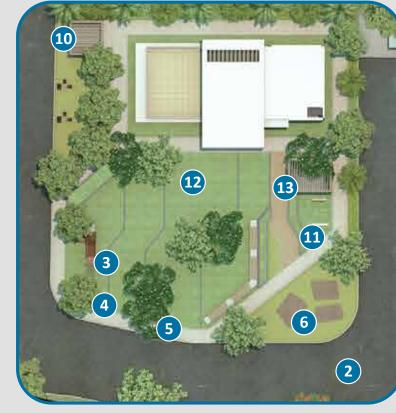
Kitchen

Granite Kitchen Otta with Stainless Steel Sink
Dry Balcony Attached with Washing Machine Provision
Exhaust Fan Electrical Point Provision

Other Specifications

Three Spacious Elevators
Generator Backup for Common Amenities
Fire-Fighting System / 24x7 Security



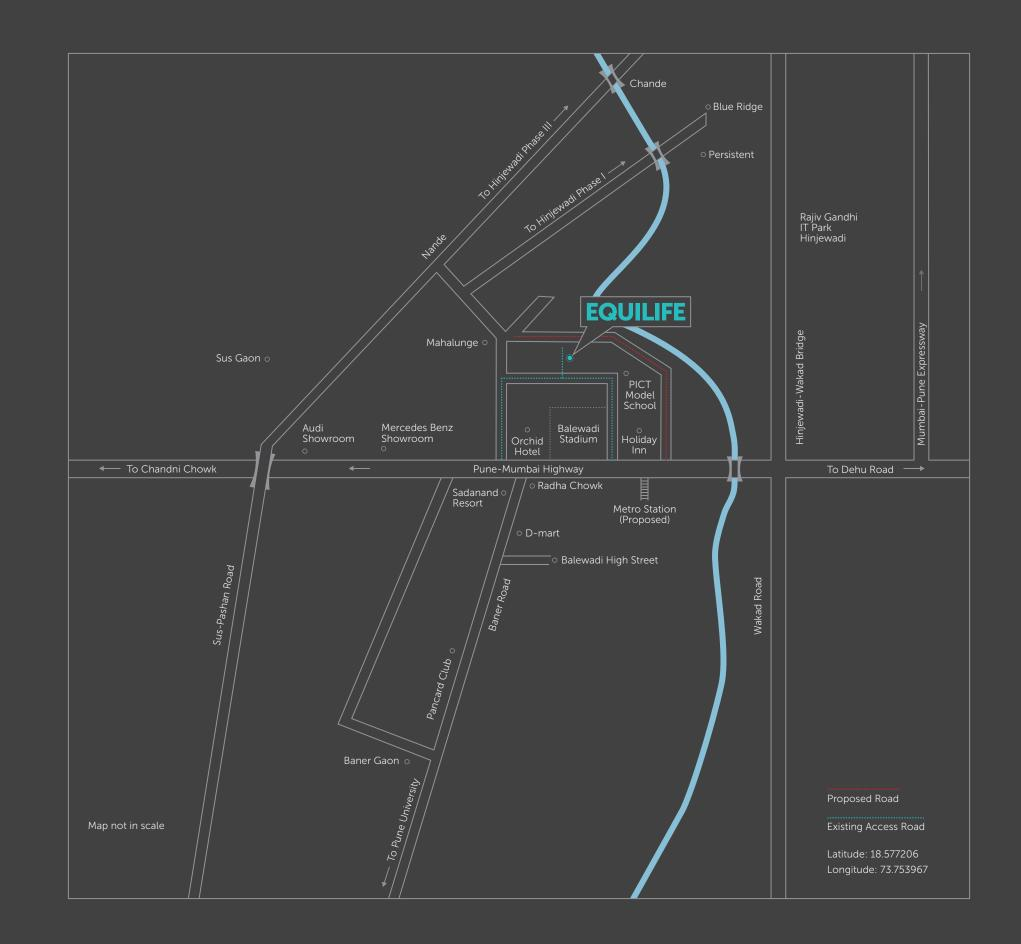




SITE PLAN

- 1. Entrance
- 2. Driveway
- 3. Trellis With Seater
- 4. Children's Play Area
- 5. Jogging Track
- 6. Linear Seater
- 7. External Grasscrete Parking
- 8. Indoor Swimming Pool
- 9. Party Lawn
- 10. Senior Citizens' Arena
- 11. Outdoor Gym
- 12. Play Lawn
- 13. Parent's Sitout
- 14. Podium Parking

LOCATION MAP



FLOOR PLANS



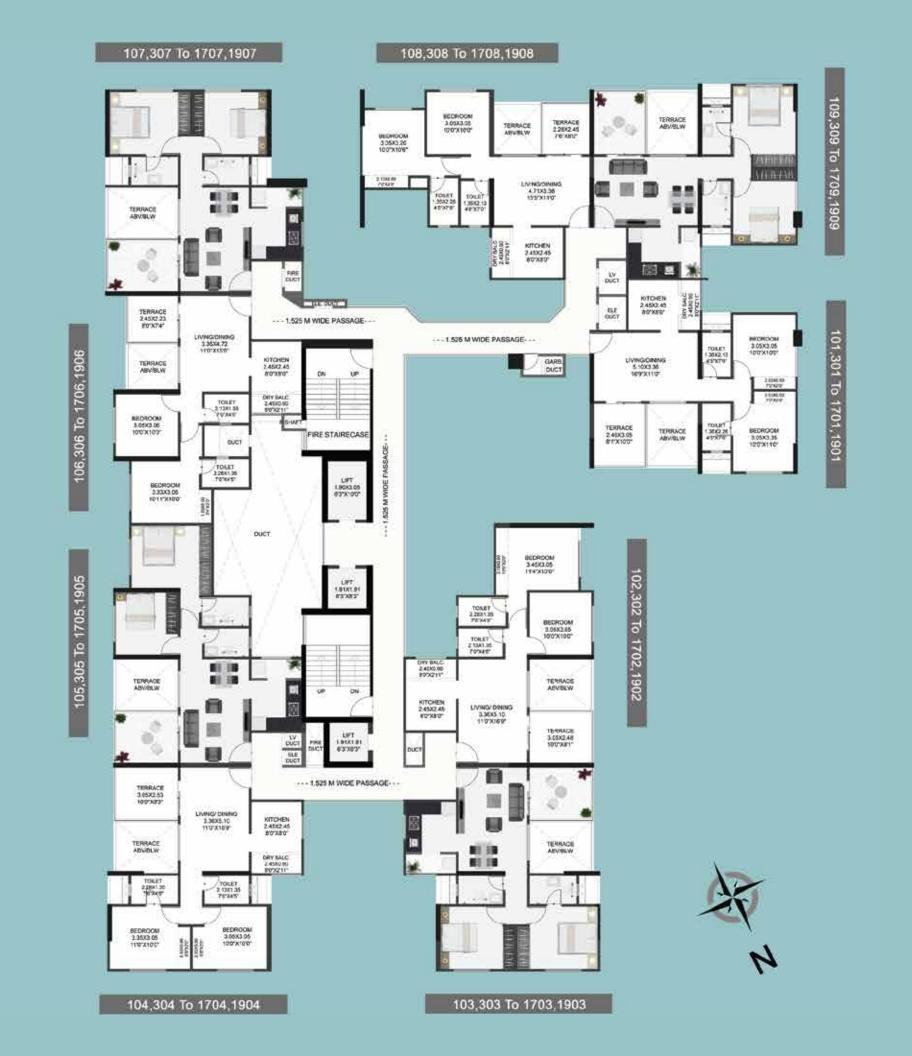


O D D F L O O R P L A N

FLOOR PLAN

1 3 5 7 9 13 15 17 19

| AREA STATEMENT (AS PER RERA) | | | | | | | |
|---|-------|----------------|---------------------|-----------------|-------------------------|-------------------------|--|
| FLAT NO. | TYPE | CARPET AREA | ENCLOSED BALCONY | TERRACE AREA | TOTAL CARPET AREA | TOTAL CARPET AREA | |
| | | (SQ.M.) | (SQ.M.) | (SQ.M.) | (SQ.M.) | (SQ.FT.) | |
| 101,301,501,701,901, 1301,1501,1701,1901 | 2 внк | 49.30 | 10.43 | 7.82 | 67.54 | 727.00 | |
| 102,302,502,702,902, 1302,1502,1702,1902 | 2 ВНК | 51.33 | 8.34 | 7.82 | 67.49 | 726.00 | |
| 103,303,503,703,903, 1303,1503,1703,1903 | 2 внк | 49.23 | 10.46 | 7.98 | 67.67 | 728.00 | |
| 104,304,504,704,904, 1304,1504,1704,1904 | 2 ВНК | 49.23 | 10.46 | 7.98 | 67.67 | 728.00 | |
| 105,305,505,705,905, 1305,1505,1705,1905 | 2 ВНК | 54.38 | 5.30 | 7.82 | 67.50 | 727.00 | |
| 106,306,506,706,906, 1306,1506,1706,1906 | 2 внк | 51.80 | 5.30 | 5.74 | 62.84 | 676.00 | |
| 107,307,507,707,907, 1307,1507,1707,1907 | 2 ВНК | 48.88 | 10.46 | 8.82 | 68.16 | 734.00 | |
| 108,308,508,708,908, 1308,1508,1708,1908 | 2 внк | 48.78 | 8.30 | 5.85 | 62.93 | 677.00 | |
| 109,309,509,709,909, 1309,1509,1709,1909 | 2 ВНК | 49.23 | 10.46 | 7.82 | 67.51 | 727.00 | |



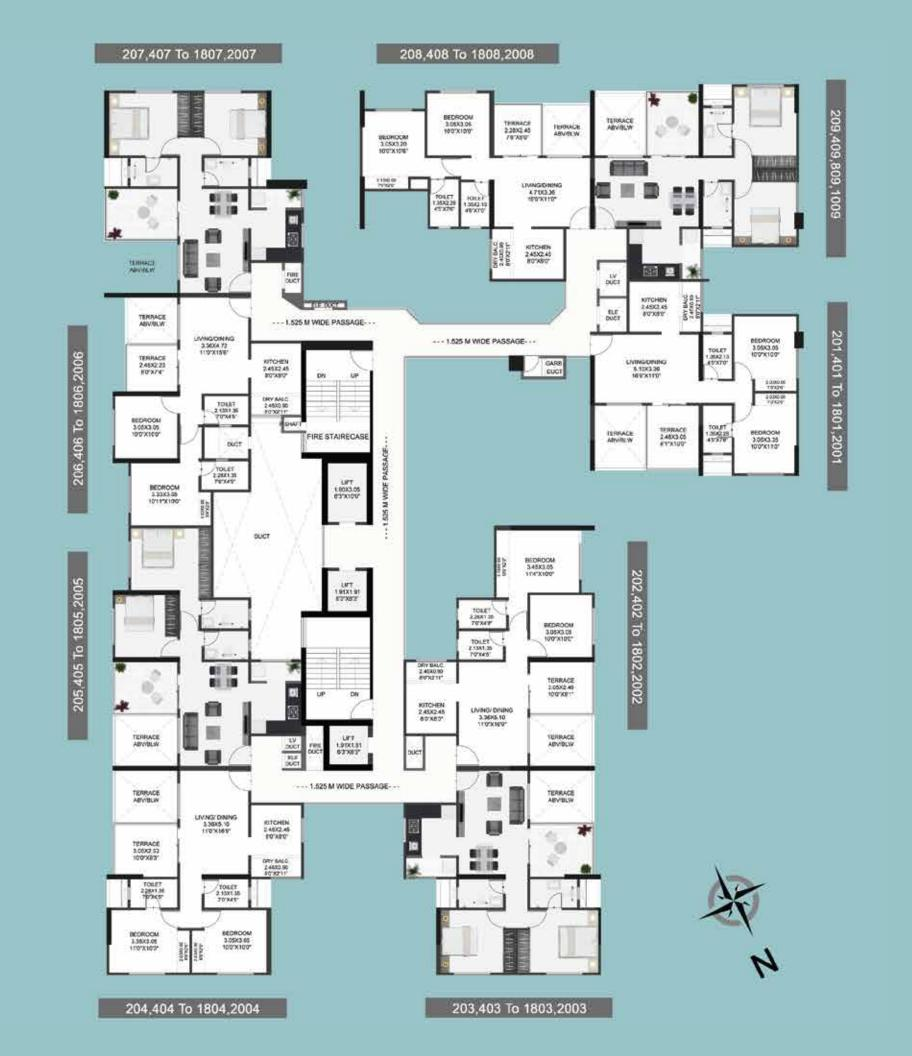


EVEN FLOOR PLAN

FLOOR PLAN

2 4 8 10 12 14 18 20

| AREA STATEMENT (AS PER RERA) | | | | | | |
|--|-------|----------------|---------------------|-----------------|-------------------------|-------------------------|
| FLAT NO. | TYPE | CARPET AREA | ENCLOSED BALCONY | TERRACE AREA | TOTAL CARPET AREA | TOTAL CARPET AREA |
| | | (SQ.M.) | (SQ.M.) | (SQ.M.) | (SQ.M.) | (SQ.FT.) |
| 201,401,801,1001, 1201,1401,1801,2001 | 2 внк | 49.30 | 10.43 | 7.82 | 67.54 | 727.00 |
| 202,402,802,1002, 1202,1402,1802,2002 | 2 BHK | 51.33 | 8.34 | 7.82 | 67.49 | 726.00 |
| 203,403,803,1003, 1203,1403,1803,2003 | 2 ВНК | 49.23 | 10.46 | 7.98 | 67.67 | 728.00 |
| 204,404,804,1004, 1204,1404,1804,2004 | 2 ВНК | 49.23 | 10.46 | 7.98 | 67.67 | 728.00 |
| 205,405,805,1005, 1205,1405,1805,2005 | 2 ВНК | 54.38 | 5.30 | 7.82 | 67.50 | 727.00 |
| 206,406,806,1006, 1206,1406,1806,2006 | 2 BHK | 51.80 | 5.30 | 5.74 | 62.84 | 676.00 |
| 207,407,807,1007, 1207,1407,1807,2007 | 2 ВНК | 48.88 | 10.46 | 8.82 | 68.16 | 734.00 |
| 208,408,808,1008, 1208,1408,1808,2008 | 2 ВНК | 48.78 | 8.30 | 5.85 | 62.93 | 677.00 |
| 209,409,809,1009, 1209,1409,1809,2009 | 2 BHK | 49.23 | 10.46 | 7.82 | 67.51 | 727.00 |



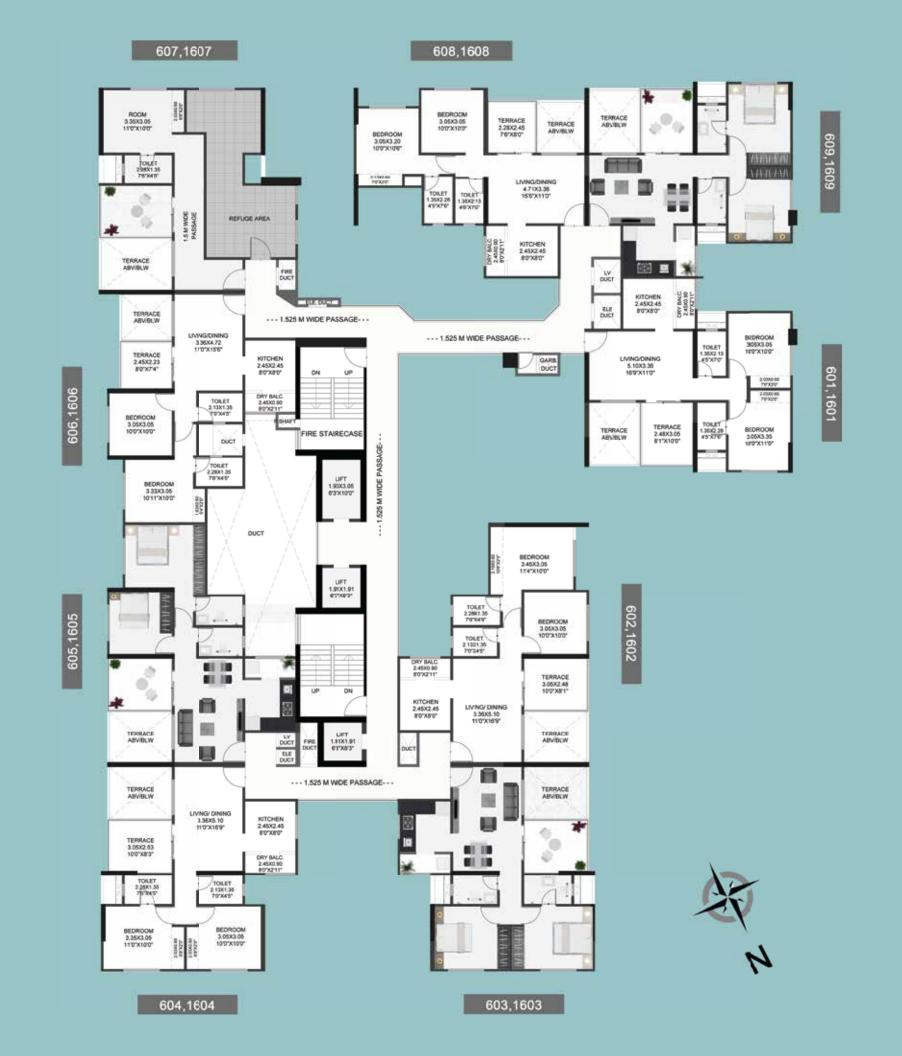


REFUGE FLOOR PLAN LVL 1

FLOOR PLAN

6 16

| AREA STATEMENT (AS PER RERA) | | | | | | | |
|--------------------------------|-------|----------------|---------------------|-----------------|-------------------------|-------------------------|--|
| FLAT NO. | TYPE | CARPET AREA | ENCLOSED BALCONY | TERRACE AREA | TOTAL CARPET AREA | TOTAL CARPET AREA | |
| | | (SQ.M.) | (SQ.M.) | (SQ.M.) | (SQ.M.) | (SQ.FT.) | |
| 601,1601 | 2 внк | 49.30 | 10.43 | 7.82 | 67.54 | 727.00 | |
| 602,1602 | 2 внк | 51.33 | 8.34 | 7.82 | 67.49 | 726.00 | |
| 603,1603 | 2 внк | 49.23 | 10.46 | 7.98 | 67.67 | 728.00 | |
| 604,1604 | 2 внк | 49.23 | 10.46 | 7.98 | 67.67 | 728.00 | |
| 605,1605 | 2 внк | 54.38 | 5.30 | 7.82 | 67.50 | 727.00 | |
| 606,1606 | 2 внк | 51.80 | 5.30 | 5.74 | 62.84 | 676.00 | |
| 607,1607 | 1 RM | 24.34 | 5.33 | 8.82 | 38.49 | 414.00 | |
| 608,1608 | 2 внк | 48.78 | 8.30 | 5.85 | 62.93 | 677.00 | |
| 609,1609 | 2 BHK | 49.23 | 10.46 | 7.82 | 67.51 | 727.00 | |





REFUGE FLOOR PLAN LVL 2

FLOOR PLAN

11

| AREA STATEMENT (AS PER RERA) | | | | | | | |
|--------------------------------|-------|----------------|---------------------|-----------------|------------------------|-------------------------|--|
| FLAT NO. | TYPE | CARPET AREA | ENCLOSED BALCONY | TERRACE AREA | TOTA CARPET AREA | TOTAL CARPET AREA | |
| | | (SQ.M.) | (SQ.M.) | (SQ.M.) | (SQ.M.) | (SQ.FT.) | |
| 1101 | 2 внк | 49.30 | 10.43 | 7.82 | 67.54 | 727.00 | |
| 1102 | 2 внк | 51.33 | 8.34 | 7.82 | 67.49 | 726.00 | |
| 1103 | 2 внк | 49.23 | 10.46 | 7.98 | 67.67 | 728.00 | |
| 1104 | 2 внк | 49.23 | 10.46 | 7.98 | 67.67 | 728.00 | |
| 1105 | 2 внк | 54.38 | 5.30 | 7.82 | 67.50 | 727.00 | |
| 1106 | 2 внк | 51.80 | 5.30 | 5.74 | 62.84 | 676.00 | |
| 1107 | 1 RM | 24.34 | 5.33 | 8.82 | 38.49 | 414.00 | |
| 1108 | 2 внк | 48.78 | 8.30 | 5.85 | 62.93 | 677.00 | |
| 1109 | 2 BHK | 49.23 | 10.46 | 7.82 | 67.51 | 727.00 | |

